

**2022 PRODUCT SPECIFICATIONS** 

## **EFFICIENCY IN YOUR FLEET**

The SANY boom pumps, fully supported by Putzmeister America, combine automotive grade manufacturing with Putzmeister's industry leading Sales, Parts, and Service teams.

The newest addition to our portfolio includes the SY68RZ6. The SY68 sits on a 7-axle straight truck and can pump 200m³ per hour, making the unit one of our most powerful pumps with maximum reach capabilities, all in one cost-effective package. All SANY concrete pumps offer value, simplicity, reliability, and cost-effectiveness.

Toll-Free Hotline: 1-800-890-0269 Parts & Service: 1-800-884-7210

## FEATURES EXPLAINED


## **SANY LIQUID DISPLAY (SYLD):**

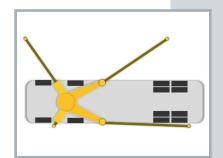
The SANY Liquid Display (SYLD) interface allows users the ability to quickly conduct diagnostics. The SYLD provides inputs/outputs, bypasses and fault codes to troubleshoot and get your pump operational.

ROD SIDE PISTON SIDE SWITCH (SBU): Logic boxes on the pump allow the operator to switch from low to high pressure pumping with just a switch. High-low pressure changeover switch is located on the back panel.

AUTOMATIC OSS: SYMC automatically estimates boom rotation area according to pump mode, outriggers, and stabilization feedback.

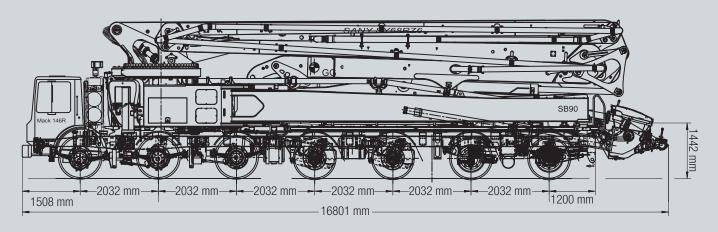






## STANDARD EQUIPMENT

- 158 gal water tank
- Water pump 40 gal/min (290 psi)
- Twin wall delivery line DN 125, 5.5"
- 3 m end hose DN 125, 5.5"
- Concrete hopper with agitator
- Central lubrication hopper, hydraulically
- Hard metal wear parts kit
- Hopper grate agitator safety switch
- Hopper worklight
- Side marker lamps
- Chrome-lined material cylinder
- SANY SYLD user interface display
- SANY SYMC control system
- Radio remote control propotional
- 2nd remote control transmitter incl.40 m cable
- Boom pedestal (X-type outriger and swing out legs)
- OSS one side support (assistance device)
- 4x outrigger pads
- Horn hopper activated via remote
- Rear step handrail
- Boom mounted horn (manual)
- Boom not in cradle warning device
- US road approval KIT
- Guardrail on pedestal
- 12V/24V converter
- Aluminum decking
- Left and right side rear steps
- Plastic hopper cover, foldable
- Hopper grate vibrator (remote control)

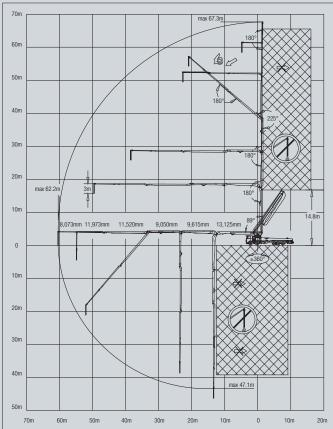


## SY68 RANGE DIAGRAM SY68

Machine Length

Width

Height



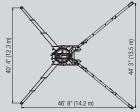
### Weight 129,458 lbs (58,722 kg) **Boom Boom Folding Pattern** RZ ± 360 **Boom Rotation Boom Arms** 6 220' 10" (67.3 m) Vertical Reach Horizontal Reach 204' 1" (62.2 m) **Unfolding Height** 48' 7" (14.8 m) **Outrigger** Type of Outriggers X Extension / Swing out Front Outrigger Spread 40' 4" (12.3 m) Rear Outrigger Spread 44' 3" (13.5 m) One Side Support (OSS) Yes **Pump** SANY PCU model SY-200 Main Oil Pump Rexroth **Hydraulic System Configuration** Open Hydraulic System Pressure 4641 psi (320 bar) 260 yd3/hr (200 m3/hr) Output - Rod Side Output - Piston Side 180 yd3/hr (137 m3/hr) 1201 psi (83 bar) Pressure - Rod Side Pressure - Piston Side 1757 psi (120 bar) Strokes Per Minute - Rod Side 33 Strokes Per Minute - Piston Side 23 Material Cylinder Diameter 10.2" Stroke Length 74.8" **Hopper** BC38C10AM Height 55" Capacity 159 gal

55' 1" (16.8 m)

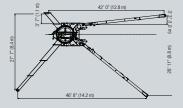
8' 5" (2.6 m)

13' 4" (4.1 m)

## **OUTRIGGER DIAGRAM**



## OSS DIAGRAM



# **DEDICATION STRONG AS** CONCRETE

When you're putting together a concrete pumping fleet, it's important to work with a company that's with you every step of the way. Rest assured that when you purchase a SANY unit through Putzmeister America, Inc. you have the full backing of our company.













**Supporting you 24/7** 

Customer Support and Service: In addition to 24/7 technical support. Putzmeister

has experienced Field Service Technicians available for Boom

**■** Warranty Coverage:

**Putzmeister warrants SANY** Concrete Pumps for 12 months or 2,000 hours (whichever occurs first) after the delivery to the

Parts and Accessories:

Customers can also purchase

Quality and Support: From questions you may have before

parts through Putzmeister America. Our in-stock inventory includes more than 20,000 parts.

Pump start-ups.

initial purchaser.

1733 90th Street | Sturtevant, WI 53177 USA T: (262) 886-3200 | (800) 884-7210 F: (262) 884-6338 | sanyconcretemachinery.com